

A NETFLIX ORIGINAL SERIES



# BATTLE ARMOR & SWORD

### YOU WILL NEED:

Cardboard

Cardstock

Paper

Aluminum Foil

Scissors

Double stick tape or glue

2 rubber bands (cut and tied at ends)

Stapler

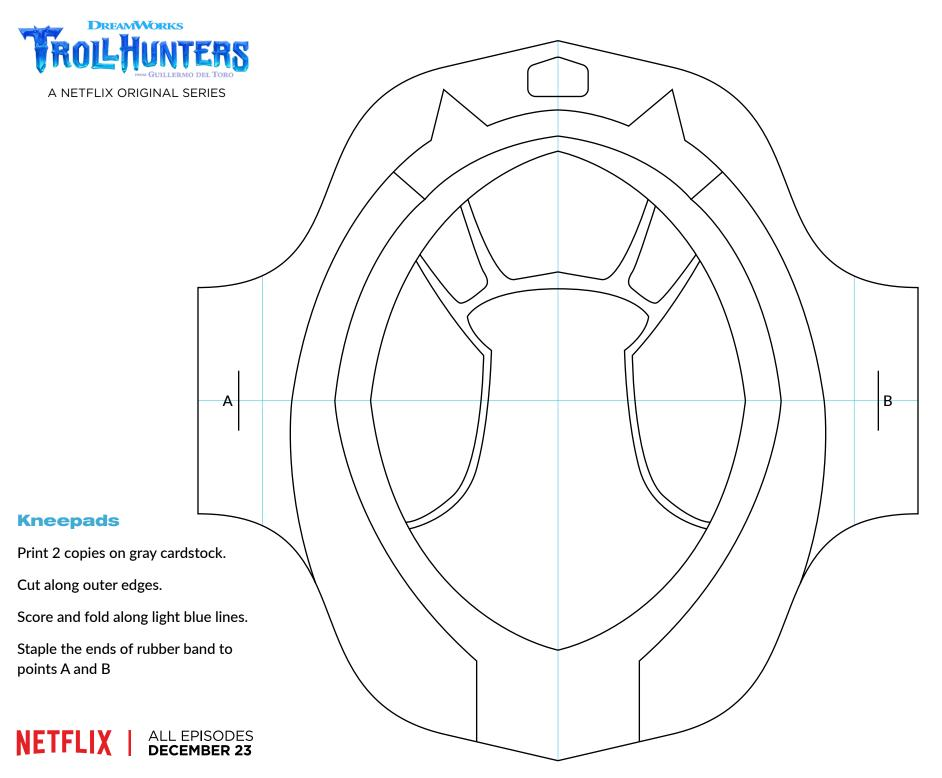
Felt-tipped marker



ALL EPISODES

DECEMBER 23

DreamWorks Trollhunters © 2016 DreamWorks Animation LLC. All Rights Reserved.

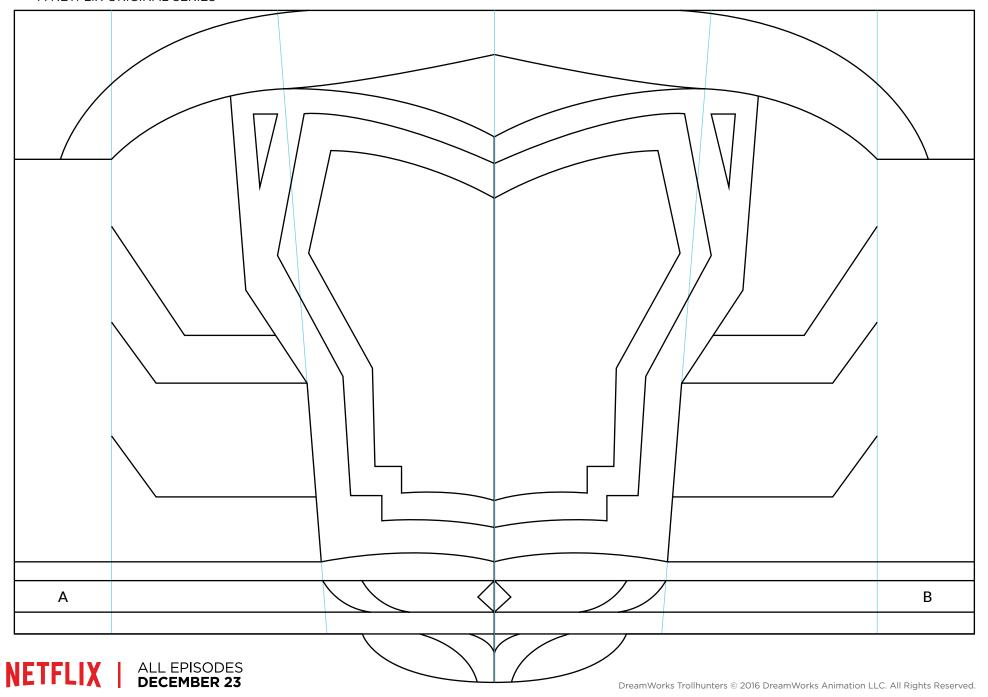




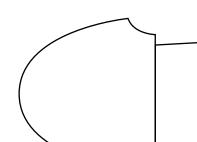
A NETFLIX ORIGINAL SERIES

### **Gauntlets**

Print 2 copies on gray cardstock. Cut along outer edges. Score and fold along light blue lines. Tape flap A to flap B.







# **Sword Grip and Guard**

Print 2 copies on gray cardstock.

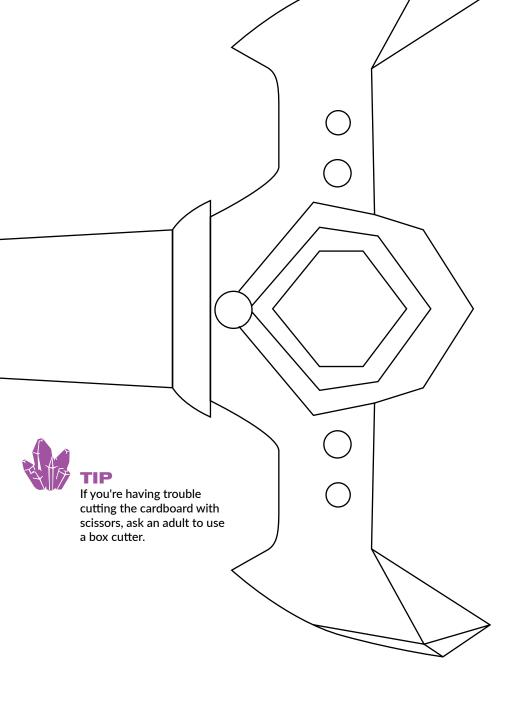
Cut along outer edges.

Use cardstock pieces as a template to cut 2 more handles out of cardboard. You will have 4 pieces total.

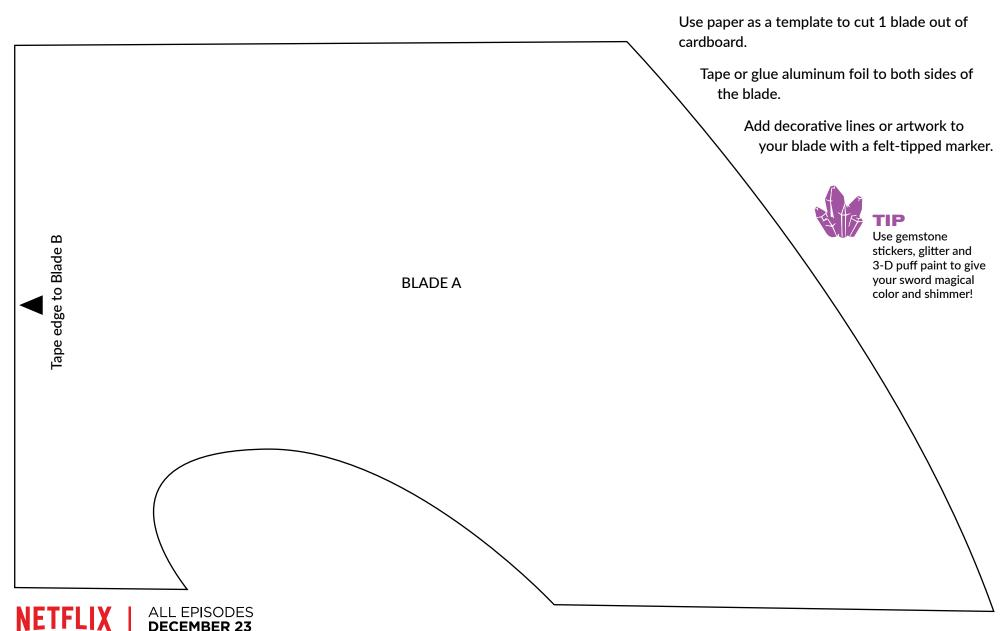
Glue or tape 1 cardstock handle to each cardboard handle. Do not glue the two cardboard pieces together yet as the blade will need to be sandwiched between the two halves of the handle.

Decorate or color each side with creative accessories.









**Sword Blade (Part 1)** 

Cut along outer edges.

Print 1 copy of both blade pieces on plain paper.

Tape 2 blade pieces together to make one piece.



## **Sword Blade (Part 2)**

Sandwich finished foil blade between 2 finished handle pieces. Affix the handles to the blade with glue or tape.

Match the handle piece to this shaded area on each side Tape edge to Blade A **BLADE B**